# Gsm Controlled Robotic Vehicle

G.Sivabalaji, M.Varatharajan, R.Solaiprakash, M.P.E,Rajamani

Electrical and Electronics Engineering National Engineering College Kovilpatti, India

Abstract: Right now, robots assumes an outrageously important job in human life. Robots are a machine that reduces the manual efforts of human for doing heavy works in homes as well as industries, construction etc. and makes day to day life straightforward. we tend to are here with our next robot that is DTMF or Mobile Controlled machine. DTMF controlled robot runs over portable DTMF innovation that used in Dial tone. DTMF represents twin Tone Multiple Frequency. There are a few frequencies that we will in general use to frame DTMF tone. In direct words by including or intermixture two or extra frequencies produces DTMF tone.

**Index Terms** — Arduino, DTMF, Motor driver, battery, Connecting wire.

#### I. Introduction

A robot is an Electro-mechanical that is schooled by pc, or programable device and it's able to do tasks on its own. The automaton Institute of America outline —A computerization could likewise be a reprogrammable multifunctional controller intended material segments, instruments move concentrated gadget through factor modified movements for the exhibition of a scope of errands. The wireless controlled robots that use RF circuits have drawbacks of restricted frequency and distance. By victimisation mobile phones this limitations may be overcome. It will give the benefits of strong management, operating vary as massive as service supplier The decoder interprets the DTMF tone to its proportionate figure which paired assortment no obstruction with elective controllers and up twelve controls. DTMF Controlled Mobile Robot may be a machine which can be accessed by a mobile. During this project, the automaton is controlled by a itinerant with the itinerant hooked up to the automaton. Within the course of a decision, if any button is ironed, a tone appreciate the button ironed is detected at the opposite finish of the decision. This tone is named "Double Tone Multiple Frequency tone". The machine sees this DTMF tone with the assistance of the mobile phone stacked on the machine. The microcontroller of the Arduino method the received tone with the assistance of DTMF decoder MT8870 IC. The decoder disentangles the DTMF tone to its proportionate figure which paired assortment is send microcontroller. The preprogrammed microcontroller take call for the receiving input and yield is applied to call the engine drivers in order to drive the engines for advance or in reverse movement or to show the automation.

#### II. EXISTING SYSTEM

The objective of our project is to style a distant controlled golem (using telephone as a remote). The movement of the golem is finished by causing completely different commands from our telephone. to grasp the mechanical construction of GSM Controlled artificial intelligence Vehicle. to understand the relation between the mechanical parameters of motor with the potency. Circuit diagram for the Arduino based DTMF Controlled Robot is fundamentally the same as with other robot like PC controlled robot, Here engine driver is associated with arduino for driving the robot. Engine driver's information pin 2,7,10,15 is associated with the arduino computerized pin number 6,5,4 and 3 individually. Here the two DC engines square measure acclimated drive the golem inside which one engine is associated at yield pin for engine driver 3 and 6 pins and another engine is associated at 11 and 14 pins. A battery of 9 volt is utilized to deliver capacity to the engine driver for driving engines. The DTMF decoder pins D0-D3 is legitimately associated with Arduino PIN 19,18,17,16. Two 9 volt batteries are acclimated with power the circuit inside one is utilized to control the engines, associated at engine driver IC pin 8. What's more, another battery is associated with power the rest of the circuit. Some commands are send through portable to regulate the DTMF controlled golem. In here DTMF decoder portable is employed. Here the portable is employed to point out operating of the project. A mobile phone is user mobile that is used to call and act as —remote phone and another mobile phone that is associated with Robot's circuit utilizing aux wire. It receives the call and act as -Receiver phone. At first we tend to create a decision by exploitation remote telephone to recipient telephone thus go to the choice by physically or programmed answer mode. Presently here is the manner by which this DTMF controlled robot is constrained by phone. At the point when we press "2" by telephone and it begin to push ahead and press "4" turn left and press "6" it turn directly till next order executed. At long last press "5" to stop the robot.

## III. DESCRIPTION

#### A. CONTROL UNIT

Arduino UNO is utilized for prevailing entire the technique for golem.Arduino peruses orders sent by DTMF decoder and contrast and

blueprint code or example. On the off chance that orders territory unit coordinate arduino sends a few orders to driver segment.

#### **B. DRIVER SECTION**

Driver area comprises engine driver and 2 DC engines engine driver is employed for driving motor as a result of doesn't offer enough voltage and current to engine. thus we have a tendency to add an engine driver circuit to ask enough voltage and ebb and flow for engine. By gathering orders from arduino engine driver drive engine in accordance with orders.

#### C. REMOTE SECTION

Here we have a tendency to get a tone from our radio telephone by mistreatment aux wire to DTMF Decoder IC explicitly MT8870 that translates the tone into computerized signal.

## D. PROCESSED UNIT

DTMF controlled robot travel by certain orders that are send by means of versatile . We are here utilizing DTMF capacity of versatile .Here we've utilized the portable to call attention to working of venture. One is client cell phone that we will call "remote telephone" and second one that are associated with robo's circuit utilizing aux wire. This cell phone we will call "Recipient telephone".

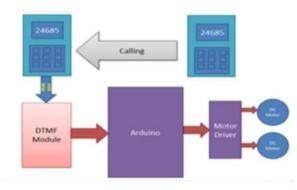


Fig.1.Block diagram

# IV. PROCESS CONTROL

The component gets this DTMF tone with the help of telephone stacked inside the system. The got tone is prepared by the Atmega sixteen microcontroller with the help of DTMF decoder MT8870. The decoder translates the DTMF tone in to its proportionate figure and furthermore the double range is send to the microcontroller. The microcontroller is prearranged to require call|a choice|a call} of any offer information and yields its choice to engine drives in order to drive the engine for forward or in reverse therefore this easy robotic project doesn't need the development of collector and transmitter units. DTMF flagging is utilized over the line in the voice recurrence band to the call exchanging focus on telephone signaling. The

"contact tone" variant of DTMF is utilized for phone dialing. The sign continuously of the amplitudes of two sine influxes of various frequencies, that is squeezing "5" will send a tone made by adding 1336Hz and 770Hz to the opposite finish of the versatile. The tones and assignments in a DTMF framework is appeared underneath DTMF controlled robot.

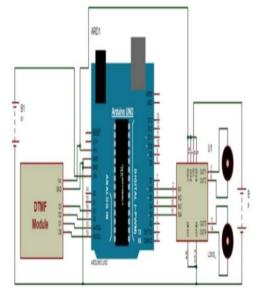


Fig.2.Circuit diagram

## V. WORKING OF DTMF

Robotic automobile incorporates two mobile phones each as each ends. every mobile square measure acclimated trigger the orders to the automated car. The telephone one go about as transmitter. It offers the order to the artificial intelligence automobile to the telephone two that as a beneficiary. The telephone 2 gets the order and procedures the order as needs be. So as to work the robot one have to make a call to the cell phone appended to the robot from the telephone 1 put at the transmitter end. The cell phone go about as DTMF generator with tone contingent upon the key squeezed. The telephone sends the DTMF tones at the sign on squeezing the numeric catch out there at the show or data input device of mobile. The mobile connected to the golem is unbroken in motor vehicle answer mode. This mode is answerable mechanically to explicit contact inclose it. hence once the transmitter, portable one settles on a decision, the versatile a couple of, collector, get it precisely. The numeric catch out there at the mobile square measure accustomed perform activity as recorded in orders inside the AVR controller or program feed to the IC. The produced DTMF tone ar at that point got by mobile phone inside the golem, the got tone is handled by the microcontroller with the help of DTMF decoder. DTMF decoder unravels the got tone and gives twofold likeness it to the microcontroller.

The Atmega328 is program thusly to execute the reasonable order. The yield of the Atmege328 is given to the engine driver IC. This engine driver is associated with DC engine. This engine driver is fit for taking care of 2 engines correspondingly. The development of 2 DC engines is the board by this engine driver. when a key's pressed on the transmitter portable, telephone one then it got at the versatile a couple of. The DTMF decoder is associated with the telephone a couple of in this manner it'll got the signs and convert it into twofold kind and gives to the AVR microcontroller. In AVR microcontroller the Atmege328 IC is utilized with the help of the programming the order will be gives to the engine driver. At that point the engine driver gives the order to DC engine to pivot the engines and move the vehicle or car.

## VI. SOFTWARE USED ARDUINO UNO

The Arduino Integrated Development environment (IDE) is a cross-stage application (for Windows, macOS, Linux) that is written in capacities from C and C .it's acclimated compose and move projects to Arduino good sheets, yet additionally, with the help of outsider centers, elective seller improvement boards. The Arduino IDE underpins the dialects C and C with uncommon guidelines of code structuring. The Arduino IDE gives a product bundle library to the Wiring venture, that gives a few basic info and yield procedures. User-composed code exclusively needs two essential capacities, for starting the sketch and subsequently the principle program circle, that are accumulated and combined with a program stub main(). The Arduino IDE utilizes the program avrdude to change over the practical code into a PC document in hex mystery composing that is stacked into the Arduino board by a loader.

## VII. COMPONENTS USED ARDUINO UNO

Arduino is Associate in Nursing open supply hardware and package and package organization undertaking and client network that styles and fabricates single board microcontrollers and microcontroller kit.Hardware recommends arduino circuit and package suggests that wherever we are able to kind our program or order the arduino. thus essentially it's 2 sides like programming to manage the project and hardware suggests that arduino device. it's tool for management the project or offer the guidance to the circuit or task. Arduino UNO is extremely simple to use and it's value economical and simply offered within the market. {the simple the straight forward the simple } c artificial language is employed and really easy to actualize the program like just associate the arduino to pc abuse association link and execute the program parts.

#### A. DC MOTOR

The half-dozen potential unit fifty rev created DC engine is employed during this system. The motors square measure vital on rev of it like fifty rev, 75 rpm, 150 rpm, 250 rpm. during this system we have a tendency to used 50rpm motor that is connected to the motor driver. The engine driver gives the order to the engines to turn with the help of AVR controller. The engines is utilized to development of the instrument or vehicle.

#### B. DTMF

DTMF is the reason for voice interchanges control. Present day communication utilized DTMF to dial numbers, arrange phone trades, etc. Periodically. basically skimming codes transmitted sing DTMF-typically through a CB handset. It is utilized to move data between radio handsets, in phone message application, and so on practically any cell phone can produce DTMF in the wake of setting up association. On the off chance that your telephone can't produce DTMF, you'll utilize an independent -dialer. DTMF was planned all together that it's conceivable to utilize acoustic exchange, and get the codes utilizing standard mouthpiece.




Fig.3.DTMF

## C. DTMF TRANSMIT AND TO DECODE

Dedicated medium circuits unit of measurement used to generate DTMF and put together a semiconductor can fuck. merely interface a RC channel to two yield stick and create right tones by means of programming. Be that as it may, getting the correct frequencies for the most part needs use of an appropriate Xtal for the processor itself- at the price of non-standard cycle length, etc. So, this technique is used in simple application alone. but it's rough to get and acknowledge DTMF with satisfactory preciseness. Often, dedicated integrated circuits unit of measurement used, although a helpful

resolution for DTMF transmission and receiving by a semiconductor. It's rather subtle, so it is manually used alone slightly. As soon as, a MT8870 would be used, decoders discover alone with finite edges of the trigonometric function. So, DTMF is produced by rectangular pulses and RC filters works effectively. The pointed MT8870 uses 2nd sixth order band pass filters with switched capacitors. These manufacture well clean, trigonometric function waves even distorted input, with any harmonics reduced.



## VIII. CONCLUSION

At the tip we tend to conclude that it will exposed the restrictions and issues. It gives the advantages of strong management, working by developing this robotic vehicle, in previous system the RF communication would be used however it's short vary communication thus to beat this short vary drawback we tend to create system that consists of DTMF technology. So the short range problem are going to be overcome because the DTMF is employed for long distance communication. thus with the assistance of technology we tend to controlled our automotive from anyplace and anytime. robots vary immensely ,all robots share the choices of a mechanical, movable structure underneath some quite management. So it is Beneficial for the various systems like military enforcement search and rescure opteration

#### **ACKNOWLEDGMENT**

This work is supported by the National Engineering College, Kovilpatti, India. The authors thank The Principal, Head of the Department of the institution for their support to obtain the experimental data and analysis in this paper.

#### REFERENCES

- Yun Chan Cho and Jae Wook Jeon- "remote Robot" IEEE International Conference INDIN 2008, July 2008.
- [2] "The 8051 Microcontroller and Embedded Systems" by Muhammad Ali Mazidi
- [3] "Principles and Applications of GSM" by Vijay Garg.
- [4] "Artificial Intelligence A Modern approach" Slaurt Russel and Peter.
- [5] Nerving, Pearson Education, 2nd Edition.