Synthesis and Characterization of Luminescence Emission in Rare Earth Elements with Activated Phosphate Compounds For lamp indudtry

Arelli Sridhar Goud *1, DR. Anil Kumar ² DR. H.K Dahule ³

*1,2 Department Of Physics, Opjs University, Churu, Rajasthan, India

3 Department Of Physics, Shri Shivaji College Of Science, Nagpur

Abstract

Globally phosphate compounds are widely used since they tend to be paramount material in the overall utility and development in the scientific progress. It is as a result of their unwavering characteristics such as, their thermal capabilities, charges stabilities that they display, environmental friendliness, low cost that gets associated with them and their availability in naturally. Solid-state luminescence is getting preferred to gas discharge invarious capacities and measurements. Therefore it is of adamant to comprehend the mechanism of the transfer of energy and the behavior of the photoluminescence typically of phosphate and the phosphors. This paper gives a review on the synthesis and characterization of luminescence emission in rare earth elements with activated phosphate compound for the lamp industry.

Keywords : *spectroscopic condition, electro vibronic, wavelength, yello, green. Blue range*

1.Introduction

Recently, the studies on the white light source have attracted increasing attention of scientific researchers due to their important applications in solid-state multi color three-dimensional display and backlight [1-5], etc.,and the frequency up-conversion became one of the effective emethods to produce white light due to the fact that this technology could change the nearly infrared light to the various visible lights through the nonlinear multi-photon process..There fore, the rare earth(RE) ions are very suitable as the emitting center because of their rich electronic energy level and the narrow emission spectra [6].In recent times, materials for inorganic luminescent are highly on the use of the quotation equipment on the studies based on the spectroscopic conduction, acquisition and in

applications of the substances. The orthophosphates as a result of their mixed properties and their rarity on earth are known to be a critical class of the host lattices acting as ions of activators as a result of their physical energy thus giving the phosphors their capabilities to be used, and when compared to other elements comparatively, they are more durable. The materials have also been known to induce excitabilities in places with ultraviolet radiations this experimental research on phosphors needs a diversified combination of interdisciplinary strategies and techniques. Phosphate compounds doped with Dy is based on physical and inorganic chemistry, with the luminescence mechanism being interpreted and elucidated dependent of solid state physics The ability gives them an upper hand in fluorescent lamps that do not use mercury. Consequently, mercury is being reduced in its application since it is hazardous to the environment. They are also employed in cathode-ray tubes, television projections, and the field emission displays. Currently, emphasis and intensive research are getting conducted on different phosphor material to unravel their properties of luminescence together with their display devices and mechanisms [7-9].When inorganic compounds get doped with some rare ions, they produce fascinating attributes such as softly emitted colors with quite a good number of activators, incredible chemical stability and promising efficiency in luminescence.Phosphate based compounds are crucial hosts in delivering large crystal field situations that get forced on outflow centers, and also the doped phosphates with ions of rareearth are known to have adamant thermal stability. Phosphors that get incorporated in phosphates have also been studied When they get activated with Dy3+ ions for diodes, they emit white light [10-11. When all there

is integrated into the mind, the ability of the doped Dy material in the solid-state and the stable luminescent characteristic displayed within limited periods or time is what has triggered most scientist to establish the application of the concept specifically in the industry[12-13]. Ce³⁺ ground state is split (${}^{2}F_{5/2}$, $^{2}F_{7/2}$), these are the only levels possible for 4f configuration. F-f transitions in Ce^{3+} are in IR region. At RT, they occur as unresolved bands with maximum at about 2200- 2300 cm⁻¹ and half width 250-300 cm⁻¹. At low temperature, the band splits into some lines, which are due to f-f transitions and electro-vibronic transitions[14-15]. The excited states above ${}^{2}F_{7/2}$ level belong to 5d configuration in the form aof broad bands. Most commonly observed emission is characteristics of 5d \rightarrow 4f transition. Both absorption and emission have usually a broad band character this experimental research on phosphors needs a diversified combination of interdisciplinary strategies and techniques. Phosphate compounds doped with Dy is based on physical and inorganic chemistry, with the luminescence mechanismbeing interpreted and elucidated dependent of solid state physics Typically two types of luminescenceare; incandescence, which refers to the glowing of light when some material are heatedleading to the production of bright light. Secondly, we have luminescence which encompasses a group of phenomena where materials provide light without any substantial heating. There are also 17 rare earth elements of vital importance, which are found unevenly distributed worldwide. Exploitation, understanding, manipulation and utilization of these substances give the basis of this case study experiment.

2.Experimentation

While conducting the research, the following materials got used in the facilitating provision of valid and accurate results.

1. Orthophosphates of the following types

i). RPO4, where R is the rare earth ion

ii). ABR(PO4)2 where A is the alkali metal ion, B, the alkaline earth metal ion and R is there are earth ion.

iii). B3R (PO4)3 where Bis the alkaline earth metal ion and R is the rare earth ion.

(2) Pyrophosphates of the type MIMIIIP2O7, where MI= monovalent alkali metal ion and MII= trivalent metal ion.

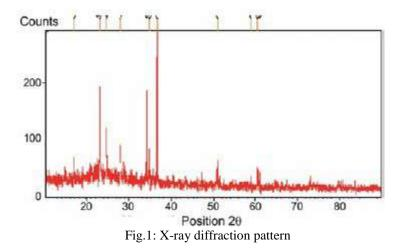
3.Results and discussions

Figure 1.1 is a demonstration showing the results obtained when an X-ray diffraction pattern

which occurred when LiBPO5 phosphor was used. The results of this experiment and the final

products got produced from a similar form. Figure 1. It is an indication which shows the outlines of the results that were obtained when a Photoluminescence emission spectrum got doped at Li2Bpo5 phosphor. It was acquired after an excitation of 350 nm wavelengths used. Fig. 3 showed the results when PL intensity got plotted on a graph against the wavelength. The results show the variation of the two when one element increases or Decreases. Fig.4 shows the results that got obtained when the relative intensity got plotted against the Wavelength after the experimental process.

The photoluminescence emission spectrum of $Dy^{3+}dopedLi_2BPO_5phosphor$, which is acquired under the wavelengths of excitation between 300 nm to 400 nm is demonstrated in Fig.2 . Fig.3 shows that when Li2BPO5 was observed for 0.5 mole % concentration of Dy^{3+} ions at 345nm inUVrange, 484 nm in blue range and 576 nm in yellow range.



In Fig.2

The photoluminescence emission spectrum of Dy^{3+} doped Li_2BPO_5 phosphor, which is acquired under

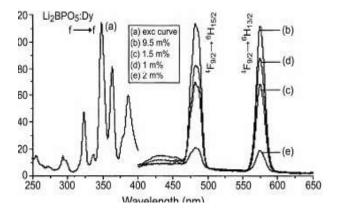


Fig 2. PL emission spectra of LiBPO5 shows that when Li_2BPO_5 observed for 0.5 mole % concentration of Dy³⁺ ions at 345 nm in UV range, 484 nm in blue range and 576 nm in yellow range.

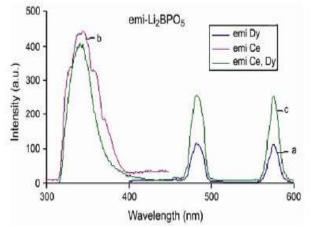


Fig.3 .PL emission spectra of various Li_2BPO_5 phosphors (a) Li_2BPO_5Dy , $\Box_{ext}=348$ nm,(b) Li_2BPO_5Ce , \Box_{ext} \Box \Box n nmd (c) Li_2BPO_5Ce , Dy, \Box_{ext} \Box 301nm

4.Conclusion

Phosphors and the luminescence have contributed abundantly to the scheme of scientific perpetuation and development. The type of luminescent material accurately phosphors are known to convert energy into electromagnetic radiation, in this case, the energy is in its visible range. In the industrial setting, luminescence is understood toto contribut handsomely especially in the technological sector of humanity such as in windturbines and fluorescent bulbs The phosphors solid are

the wavelengths of excitation between 300 nm to 400 nm is demnstrated

luminescentsubstances that emit the photons when they are excited by energy sources that are externally in nature and the process there is light energy production.

Acknowledge:

My sincere thanks to DR.SURENDER SIR VUDUTHALA Rted professor in department of Physics Women's college Karimnagar surender7858@gmail.com

5.References

- [1] J. Lee, J. Choi, X.M. Zhang, J. Lee, K. Park, J. Kim, Mater. Lett. 64 (2010) 768.
- [2] T. Pang, W.H. Cao, M.M. Xing, X.X. Luo, X.F. Yang, Opt. Mater. 33 (2011) 485.
- [3] M. Ma, L.W. Yang, G.Z. Ren, et al., J. Lumin. 131 (2011) 1482.
- [4] N.K. Giri, K. Mishra, S.B. Rai, J. Fluoresc. 21 (2011) 1951.
- [5] X. Hou, S. Zhou, T. Jia, H. Lin, H. Teng, J. Alloy. Compd. 509 (2011) 2793.
- [6] K.S. Yang, Y. Li, C.Y. Yu, L.P. Lu, C.H. Ye, X.Y. Zhang, J. Rare Earths 24 (2006) 757.
- [7] A.M. Kaczmarek, K.V. Hecke, R.V. Deun, Inorg. Chem. 53 (2014) 9498–9508.
- [8] X. Liu, W. Hou, X. Yang, Q. Shen, Dalton Trans. 42 (2013) 11445–11454.
- [9] Y. Tian, B. Chen, R. Hua, N. Yu, B. Liu, J. Sun, L. Cheng, H. Zhong, X. Li, J. Zhang, B.Tian, H. Zhong, Cryst. Eng. Comm. 14 (2012) 1760–1769.
- [10] Y. Zhou, B. Yan, X.-H. He, J. Mater. Chem. C 2 (2014) 848– 855.
- [11] A.M. Kaczmarek, Y.-Ya Liu, P.V.D. Voort, R.V. Deun, Dalton Trans. 42 (2013) 5471–5479.
- [12] X. Liu, W. Hou, X. Yang, J. Liang, Cryst. Eng. Comm. 16 (2014) 1268–1276.
- [13] S. Huang, X. Zhang, L. Wang, L. Bai, J. Xu, C. Li, P. Yang, Dalton Trans. 41 (2012) 5634–5642.
- [14] R. Krishnan, J. Thirumalai, A. Kathiravan, Electron. Mater. Lett. 11 (2015) 24–33.
- [15] A.K. Ambast, J. Goutam, S. Som, S.K. Sharma, Spectrochim. Acta A 122 (2014) 93–99.